



Agenda

- Financial Update
- **Market Trend and Products**
- Q&A



免責聲明 Disclaimer

簡報所提供之資訊可能含有前瞻性敘述,實際結果可能與這些前瞻性敘述大不相同。簡報資料中所提供之資訊並未明示或暗示的表達或保證其具有正確性及完整性,亦不代表鼎翰科技股份有限公司(本公司)對產業狀況或後續重大發展的完整論述。

TSC Auto ID Technology and its subsidiaries have no intention and undertake no obligation to update any forward-looking statement, whether as a result of new information, future events, or otherwise, except as required by law.



Financial Update



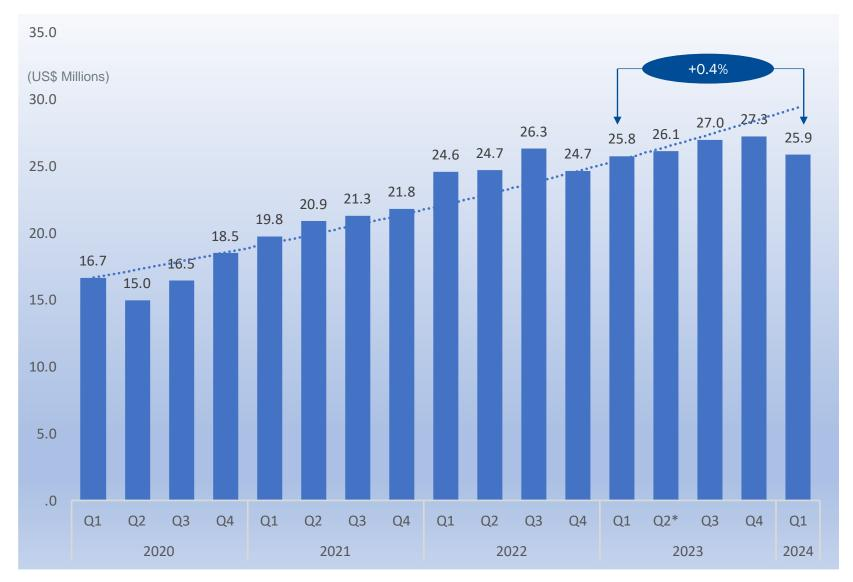
Quarterly Revenue Trend



- ✓ YoY-1.7%
- ✓ Avg. NT\$ 2.08 Billion, the last 4 quarters



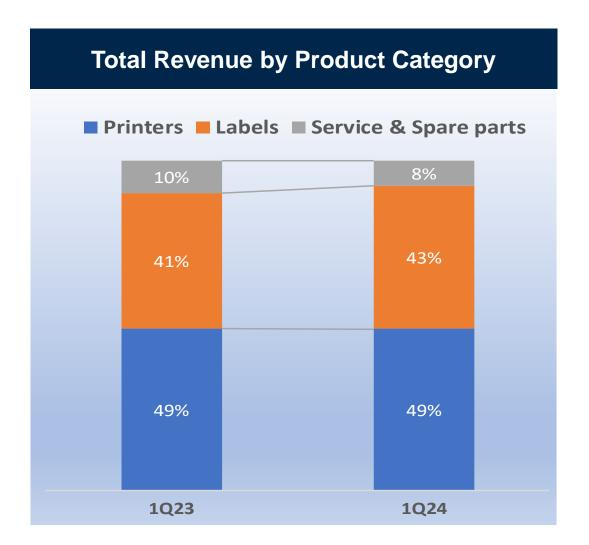
Label Business (Quarterly)

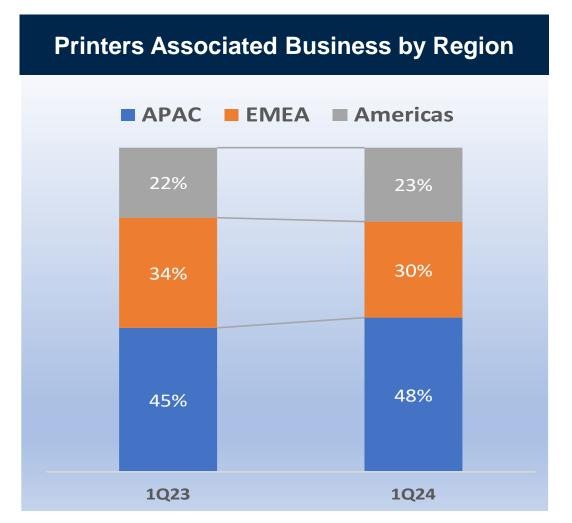


- ✓ 1Q24 RevenueUS\$ 25.9M, YoY +0.4%
- ✓ Avg. US\$ 26.6M, the last 4 quarters



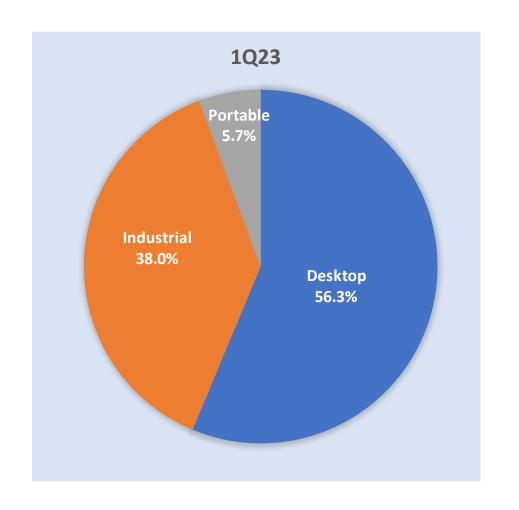
Revenue Contribution



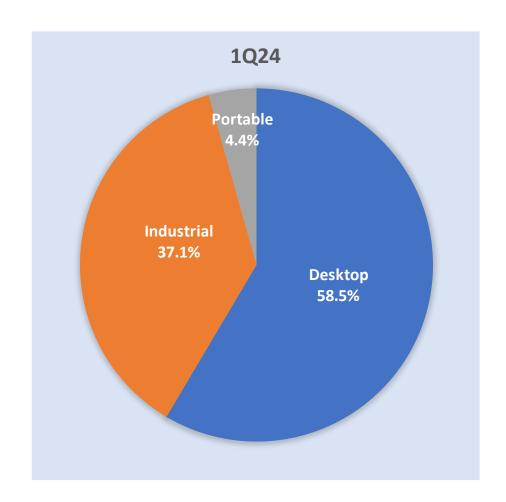




Printers Revenue by Product Category









1Q24 P&L Summary

(NT\$ Millions)	1Q24		1Q23		YoY	
Net Sales	1,875	100.0%	1,908	100.0%	(33)	-1.7%
Cost of Goods Sold	1,284	68.5%	1,282	67.2%	2	0.1%
Gross Profit	591	31.5%	626	32.8%	(34)	-1.3 ppts
Operating exepnses	391	20.9%	345	18.1%	46	13.3%
Operating Income	200	10.7%	280	14.7%	(80)	-4 ppts
Non-operating income (loss)	17	0.9%	(2)	-0.1%	19	-865.6%
Earnings Before Tax	217	11.6%	278	14.6%	(61)	-3 ppts
Tax	57	3.1%	74	3.9%	(17)	-22.4%
Net Income	160	8.5%	204	10.7%	(45)	-2.2 ppts
EPS (Basic), NTD	3.39 *		4.33 *		(0.94)	

TSC

^{*} Weighted average ordinary shares: 47,143 thousand shares

Other Financials

(NT\$ Million)					
Selected Item from Balance Sheets	1Q24		1Q23		YoY
Cash & Marketable Securities	1,082	12%	1,105	13%	(23)
Accounts Receivable	1,246	14%	1,254	15%	(8)
Inventories	1,569	17%	1,681	19%	(112)
Net PP&E	1,294	14%	1,069	12%	226
Long-term Investments	1,183	13%	1,539	18%	(357)
Total Assets	9,055	100%	8,646	100%	409
ST Borrowings&Current Portion of LT Debt	622	7%	703	8%	(81)
Accounts Payable	688	8%	740	9%	(52)
Long-term Interest-bearing Debts	569	6%	522	6%	47
Total Liabilities	3,592	40%	3,260	38%	332
Total Shareholders' Equity	5,463	60%	5,386	62%	77
Changes in Cash Flow					
Cash from Operating Activities	283		305		(21)
Cash from Investing Activities	(135)	(135)		(35)	
Cash from Financing Activities	(151)	(151)		(308)	
Effect of Foreign Exchange Rates	19				19
Net Changes in Cash	16	16		(38)	



Market Trend and Products

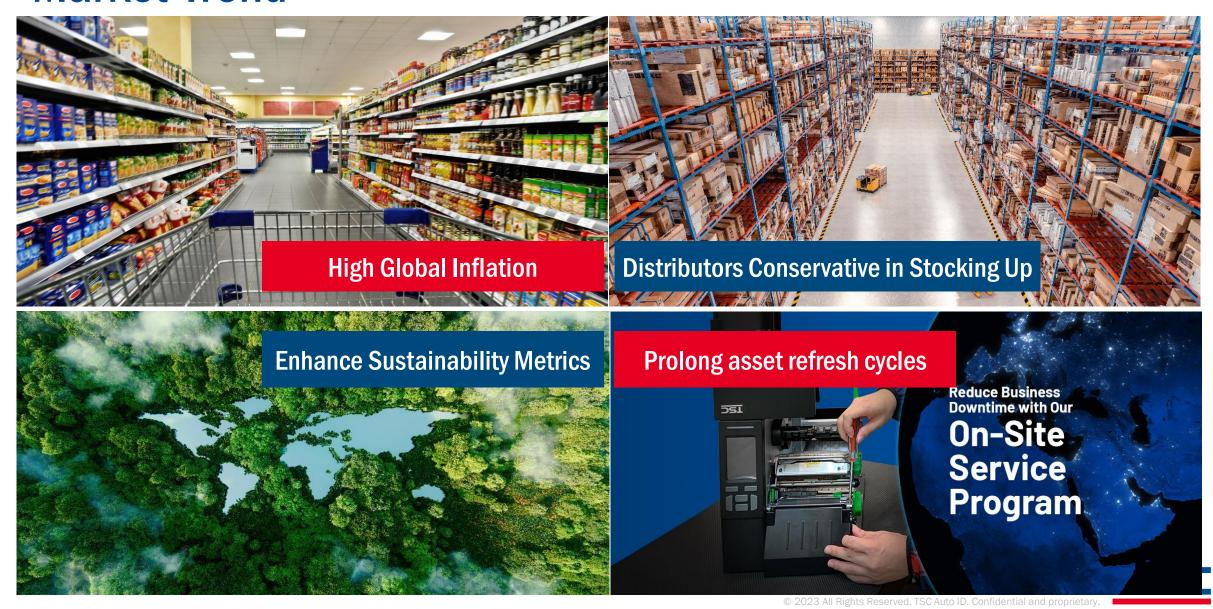


Agenda

- Market Trend
- TSC Hero Products
- Think Sustainability



Market Trend



Product Family

Mobile Des

Desktop

Industrial

RFID

Barcode Inspection (ODV)

Print Engine

Linerless

Healthcare

Software

Consumable





TSC Hero Product - TH DH Series Family





TH DH Series - The Handy Way to Conquer Label Printing Challenges





Seamless Integration with Effortless Deployment



Minimizing Downtime While Maximizing Uptime



Versatility with Quality for Present and Future Applications



Greener Label Printing: The Utmost in Thermal Printer Sustainability



Healthcare Tailored Design



Versatility with Quality for Present and Future Applications

Wide Media Range Support



Car Plate & Signage













Think Sustainability



Why Linerless Printing Solution?

Elevate Work Efficiency with a Greener Approach



More Efficient

No need to remove liners.



More Sustainable

No liner waste, up to 15% raw material reduced



More Labels per Roll

Without liners, rolls can hold up to 40% more labels



Decreased Storage & Shipping Cost

More labels per roll lead to fewer rolls and lighter freight loads

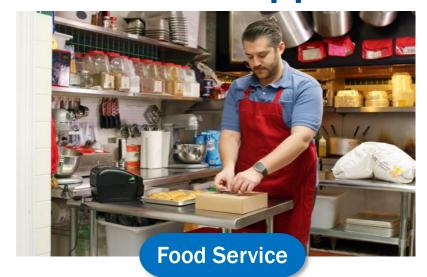



More Flexible

Flexible printing lengths eliminate unnecessary white space




Linerless Applications















Linerless Printer Family

Alpha-30R

Alpha-40L

Alpha30L Series









DA220 Series



DH240T Series





MB240 Series













Desktop



Eco-Friendly Ribbon Saver Solution Optimize Efficiency



How does it Work?





Q&A







Thank You

TSC Auto ID tscprinters.com